Non-Fiction

Fire Safety

Llyfrgell Maindee Library 79 Chepstow Road Newport NP19 8BY

Wales & The Welsh

What to do if you discover or suspect a large fire

- Activate the fire alarm.
- Telephone 999 to call the fire and rescue service
- Start evacuating the building <u>assist people who are frail</u>.
- Close doors to confine the fire.
- Move to the assembly area on Chepstow Road (or Police Station car park if fire is blocking main entrance). Stay upwind of the fire
- Have someone who knows the location of the fire help emergency crew when they arrive.

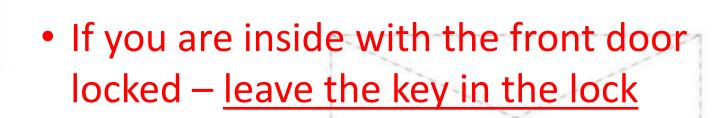


FIRE EXITS

(1) out onto Chepstow Rd

(2) into police car park

Use (1) unless blocked



 When the library is open the outer front door should always <u>be hooked open</u>



Llyfrgell Maindee Library Fire Safety

汔

FIRE EXITS

Always keep these main routes to exits clear

Nothing should block a safe exit from the building



- Don't let the lobby fill up with paper and card – keep it clear of inflammable waste
- Check the rear exit is never blocked



汔

Calling the Fire and Rescue Service – dial 999


- Don't be afraid to dial the fire service even if you're not sure if there is a fire
- Call 999 from the library phone or your mobile
- Don't think that someone else must have already rung
- Call 999, no matter how small the fire



What to do if you discover a <u>small</u> fire

- Activate the fire alarm.
- Telephone 999 to call the fire and rescue service
- Start evacuating the building <u>assist people who are frail</u>
- If you know how to use a fire extinguisher, and have a clear exit path behind you, bring the extinguisher to 10 feet from the fire.
- Use the P-A-S-S procedure to use a fire extinguisher.







Fire Extinguisher Tips

- The ring pulls can be stiff you may need to pull hard
- Stand between the fire and your fire exit not the other way round or you might get trapped by the fire.
- Do not stand over the fire when using an extinguisher 10 ft (3 metres) away is a better and safer distance to work from.
- Don't use water on an electrical fire water is a conductor!
- Never hold the nozzle of a CO2 exstinguisher it's freezing!













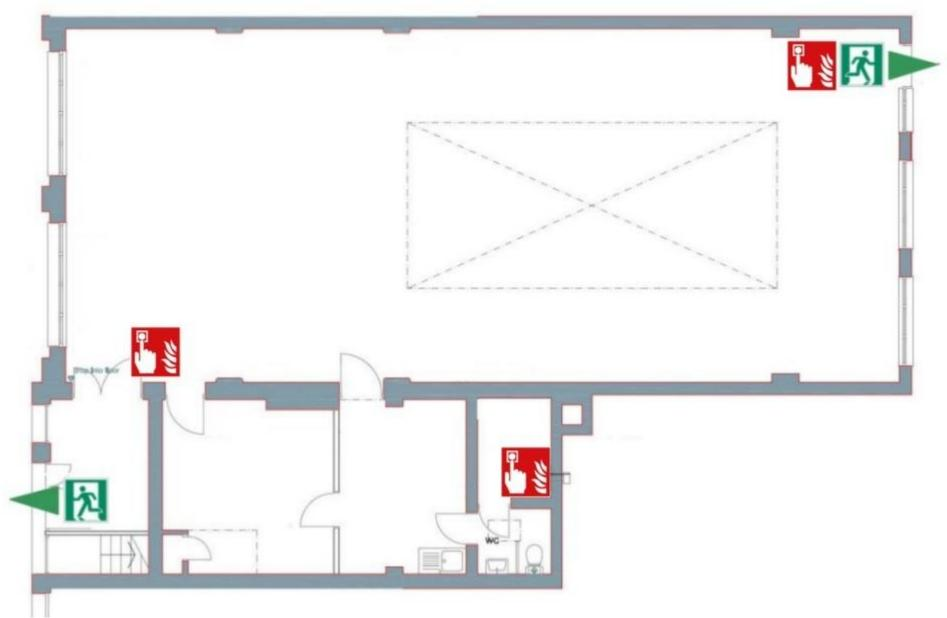




ALARMS

There are three "break glass" points.

Press glass firmly to set off fire alarm

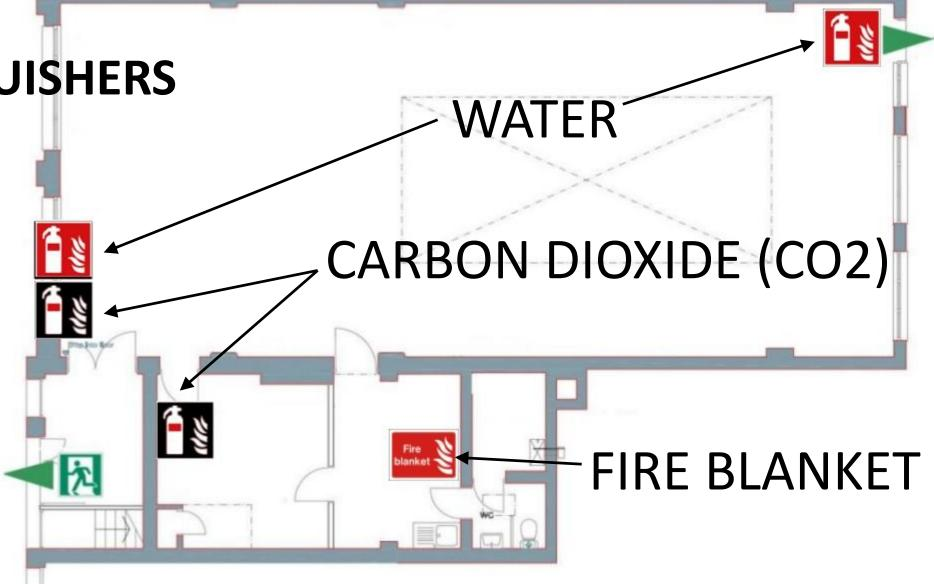




FIRE EXTINGUISHERS

There are three types of extinguishers...

...for different types of fires



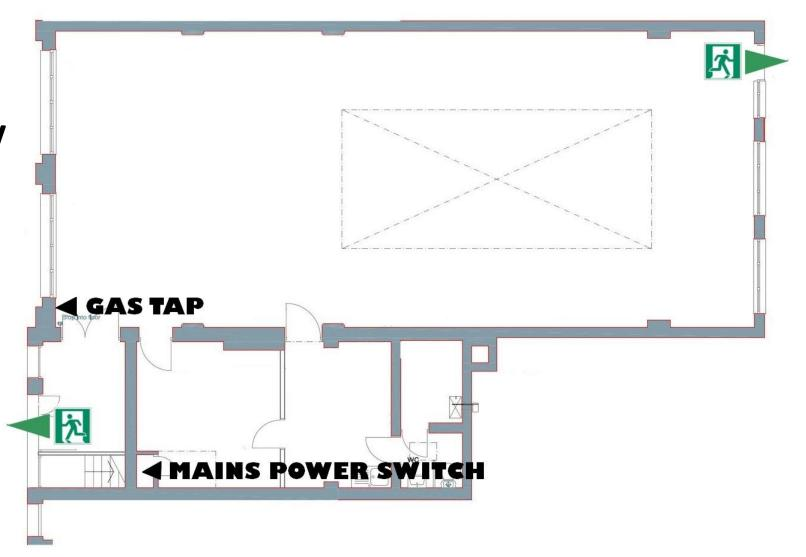


GAS

The gas tap is in a wall cupboard in the corner of the library by the door to the lobby

ELECTRICITY

The mains switch is in the cupboard in the corner of the small Meeting room





Fire safety awareness

- Never allow smoking in the library
- Keep fire exit routes clear
- Empty waste paper bins each day
- Report any risks or near misses and record then in the incident book.

